# poigon®

## **WOOD** Glued Laminated Timbers



Carefully selected kiln-dried southern yellow pine, precise engineering, and experienced production of wood timbers, come together to give your structures beauty and longevity.


WSQR 28' Pensacola, FL

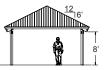
### Square

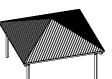




BIN	Size	# of Columns
WSQR	12'	4
WSQR	15'	4
WSQR	20'	4
WSQR	24'	4
WSQR	30'	4
WSQR	36'	4









WLG 16' x 28' Seminole, FL

BIN	Size	# of 8' Bays
WLG	16' x 20'	2
WLG	16' x 28'	3
WLG	16' x 36'	4
WLG	16' x 44'	5
WLG	20' x 28'	3
WLG	20' x 36'	4
WLG	20' x 44'	5
WLG	20' x 52'	6
WLG	24' x 28'	3
WLG	24' x 36'	4
WLG	24' x 44'	5
WLG	24' x 52'	6
WLG	30' x 36'	4

BIN	Size	# of 8' Bays
WLG	30' x 44'	5
WLG	30' x 52'	6
WLG	30' x 60'	7
WLG	36' x 36'	4
WLG	36' x 44'	5
WLG	36' x 52'	6
WLG	36 x 60'	7
WLG	40' x 44'	5
WLG	40' x 52'	6
WLG	40' x 60'	7
WLG	50' x 52'	6
WLG	50' x 60'	7

## Low Pitch Gable




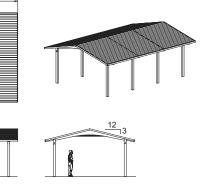




WLG 24' x 36' Sparta, MI 616-399-1963 3

_	<u> -</u>	Length .	
Width			



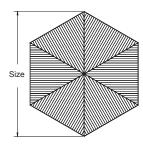




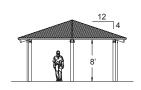
WOT 30' Carrollton, GA

## Hexagon

BIN	Size
WHX	16'
WHX	20'
WHX	24'
WHX	30'
WHX	36'



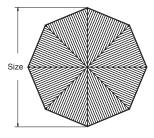






## Octagon

BIN	Size
WOT	20'
WOT	24'
WOT	30'
WOT	36'







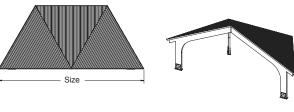


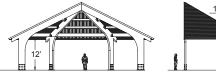
Laminated timbers provide long, clear spans using less support, making them more cost effective than other building materials.

#### WLL 50' Sparta, MI

## Bandshell

BIN	Size
WLL	40'
WLL	50'
WLLW	40'
WLLW	50'





Bandshells can be designed to connect to other buildings or rooms by others.



WLLW 50' Fredericksburg, VA



616-399-1963 5



Looking for something different? Poligon is capable of creating unique and innovative structural designs. Our wood structures showcase versatility, natural beauty and craftsmanship. Contact your local sales rep with ideas or to discuss the possibilities for your next project.

Laminated timbers offer excellent stress levels and superior abilities to absorb shock. They are also naturally resistant to corrosion.

## Details


#### **Roofing Systems**

#### Tongue and Groove sub-roofing

Wood roof deck of nominal 2x6 tongue and groove with v-joint bottom face lumber makes for a warm interior finish. The #1 grade Southern Yellow Pine T&G is field cut then screwed in place. Optional factory staining seals the T&G.

#### **Asphalt Shingles**

A wide range of asphalt shingles are available. Asphalt shingles must be used in combination with T&G primary roof and felt.















#### Multi-rib Roof

24-gauge galvalume steel sheets come with a Kynar color paint finish. Multi-rib roofing must be used in combination with T&G primary roof and felt. The ribs are 1 3/16" high and 12" on center. Multi-Rib roofing is supplied pre-cut to length and field trimmed. Poligon supplies color matched 24-gauge trim for caps, ridges, eaves, fascia, and rake. The metal roof deck is attached with color matched exposed fasteners with gaskets. Colored pop rivets assist in attaching trim. Multi-rib comes in a wide selection of colors. Visit our website for most up to date color listing.



Regal White	Bone White	Sandstone	Almond	Surrey Beige	Medium Bronze	Tudor Brown	Mansard Browr	Patrician Bronze	Dark Bronze	Matte Black
Brite Red	Colonial Red	Brandywine	Patina Green	Evergreen	Hartford Green	Roman Blue	Regal Blue	Galvalume Plus	Ash Gray	Slate Gray
Charcoal	Silver Metallic	Copper Penny	Buckskin	Terracotta	Leadcoat	Weathered Galvalume	Champagne Metallic			

#### Stain Colors

Frame and T&G roofing comes unfinished Stain choices are optional







Red Oak





10 10

